



Unleash the Power of **Durability and Performance**



Transform your trucking experience with BULLRIDE TBR tire range. Engineered for those who demand the best, BULLRIDE ensures your vehicle stays on the move, delivering excellence every mile of the way.

Trust in the power of BULLRIDE and drive with confidence.





PREMIUM ALL-POSITION

SIZE	POSITION	LI / SR	TREAD DEPTH (32nds)	PR
11R22.5	STEER	148/145L	18	16
11R24.5	STEER	149/146L	18	16
295/75R22.5	STEER	146/143L	18	16
285/75R24.5	STEER	147/144L	18	16
215/75R17.5	STEER	135/1333	16	16
235/75R17.5	STEER	143/1413	16	16
225/70R19.5	STEER	128/126N	16	14
245/70R19.5	STEER	136/134M	18	16
265/70R19.5	STEER	143/1413	18	18
255/70R22.5	STEER	140/137M	16	16
315/80R22.5	STEER	157/154K	19	20

- Four wide tread grooves allows excellent water drainage.
- Multi siping provides outstanding traction on both dry and wet road surfaces.
- Computer designed tire casing assures excellent footprint for extended tire life.



			BRD2	PO1 TRACTION
SIZE	POSITION	LI / SR	TREAD DEPTH (32nds)	PLY RATING
225/70R19.5	DRIVE	128/126N	20	14

FEATURES AND BENEFITS


- 6-interlocking tread blocks and a symmetrical design engineered to promote even wear throughout the tire's life.
- Tapered lateral grooves makes it a performer in all-weather applications.
- Integrated tie bars reduce irregular wear and supports increased stability.



SIZE	POSITION	LI / SR	TREAD DEPTH (32nds)	PR
11R22.5	DRIVE	148/145L	26	16
11R24.5	DRIVE	149/146L	26	16
295/75R22.5	DRIVE	146/143L	26	16
285/75R24.5	DRIVE	147/144L	26	16


- 4 zig-zag grooves provides improved traction in dry and wet conditions.
- Optimized block design prevents retaining objects for improved damage resistance.
- Wide shoulders provides stability and better performance for even wear.





FEATURES AND BENEFITS

- Premium wide base drive tyre suitable for long haul application.
- Robust tread blocks offer outstanding traction on both wet and dry road surfaces.
- Enhanced tyre carcass guarantees lateral stability, longer mileage and easy retreadablity.



- 3 circumferential grooves ensures good directional stability, even wear and smooth ride.
- Heavy siping provides good braking stability and high lateral traction on wet and dry surface.
- Improved tread compound helps resist tears and ensure good mileage in on and off road use.
- Sidewall reinforcing ribs protects against impacts and scuffing.






TRAILER SERVICE

SIZE	POSITION	LI / SR	TREAD DEPTH (32nds)	PR
11R22.5	TRAILER	144/142M	14	14
295/75R22.5	TRAILER	144/141L	14	14

FEATURES AND BENEFITS

- The liniar 4-groove pattern offers straight drivability in all conditions.
- Enhance shoulder rib improves stability on the road.
- Smooth lines at the edge of the grooves provide optimal footprint to help improve fuel efficiency.
- Featuring lateral grooves and dimple siping, reflects contemporary trends in the long haul trailer application.



- Wide base super single tyre applicable for both steer and trailer service.
- Computer designed tread structure provide even wear with less pressure on the road.
- Long life tread compound with less heating enhance the original tread life.
- Strong steel belt improves the casing durability and promote multiple retreads.

Trust in the power of BULLRIDE Tires and drive with confidence.





8 THE GREEN, SUITE R, DOVER, KENT COUNTY, DELAWARE, DE 19901

WWW.BULLRIDETIRES.COM